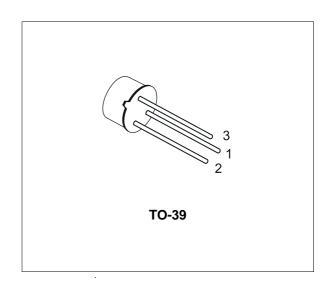
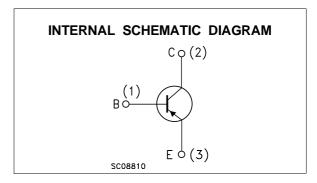


SMALL SIGNAL PNP TRANSISTOR

DESCRIPTION

The 2N4033 is a silicon Planar Epitaxial PNP transistor in Jedec TO-39 metal case primary intended for large signal, low noise industrial applications.





ABSOLUTE MAXIMUM RATINGS

Symbol	Parameter	Value	Unit
V _{CBO}	Collector-Base Voltage (I _E = 0)	-80	V
V_{CEO}	Collector-Emitter Voltage (I _B = 0)	-80	V
V_{EBO}	Emitter-Base Voltage (I _C = 0)	-5	V
Ic	Collector Current	-1	Α
P _{tot}	Total Dissipation at $T_{amb} \le 45$ °C at $T_{C} \le 45$ °C	0.8 4	W
T _{stg}	Storage Temperature	-55 to 175	°C
Tj	Max. Operating Junction Temperature	175	°C

September 2002

THERMAL DATA

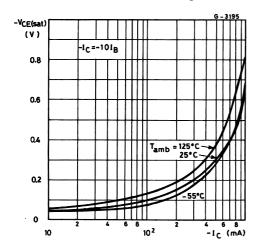
R _{thj-case}	Thermal Resistance Junction-Case	Max	37.5	°C/W
R _{thj-amb}	Thermal Resistance Junction-Ambient	Max	187.5	°C/W

ELECTRICAL CHARACTERISTICS ($T_{case} = 25$ $^{\circ}C$ unless otherwise specified)

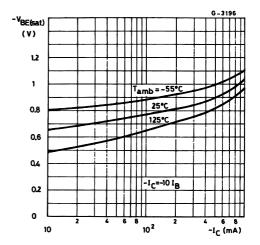
Symbol	Parameter	Test Conditions	onditions Min.			Unit	
Ісво	Collector Cut-off Current (I _E = 0)	V _{CE} = -60 V V _{CE} = -60 V T _C = 150 °C			-50 -50	nΑ μΑ	
V _(BR) CBO	Collector-Base Breakdown Voltage (I _E = 0)	I _C = -10 μA	-80			V	
V _{(BR)CEO*}	Collector-Emitter Breakdown Voltage (I _B = 0)	I _C = -10 mA	-80			V	
V _{(BR)EBO}	Emitter-Base Breakdown Voltage (Ic = 0)	I _E = -10 μA	-5			V	
$V_{CE(sat)^*}$	Collector-Emitter Saturation Voltage	I _C = -150 mA			-0.15 -0.5	V V	
V _{BE(sat)} *	Base-Emitter Saturation Voltage	I _C = -150 mA			-0.9 -1.1	V V	
h _{FE} *	DC Current Gain	$\begin{split} I_{C} &= -100 \; \mu A & V_{CE} &= -5 \; V \\ I_{C} &= -100 \; mA & V_{CE} &= -5 \; V \\ I_{C} &= -500 \; mA & V_{CE} &= -5 \; V \\ I_{C} &= -1 \; A & V_{CE} &= -5 \; V \\ I_{C} &= -100 \; mA & V_{CE} &= -5 \; V \\ T_{amb} &= -55 \; ^{\circ}C \end{split}$	75 100 70 25		300		
f⊤	Transition Frequency	I _C = -50 mA V _{CE} = -10 V f = 100 MHz	150		500	MHz	
СЕВО	Emitter-Base Capacitance	$I_E = 0$ $V_{EB} = -0.5 \text{ V}$ $f = 1\text{MHz}$			110	pF	
ССВО	Collector-Base Capacitance	$I_C = 0$ $V_{CB} = -10 \text{ V}$ $f = 1\text{MHz}$			20	pF	
t _s **	Storage Time	$I_{C} = -500 \text{ mA}$ $V_{CC} = -30 \text{ V}$ $I_{B1} = -I_{B2} = -50 \text{ mA}$			350	ns	
t _f **	Fall Time	I_{C} = -500 mA V_{CC} = -30 V I_{B1} = - I_{B2} = -50 mA			50	ns	
t _{on} **	Turn-on Time	$I_C = -500 \text{ mA}$ $V_{CC} = -30 \text{ V}$ $I_{B1} = -I_{B2} = -50 \text{ mA}$			100	ns	

^{*} Pulsed: Pulse duration = 300 μs, duty cycle ≤ 1 % ** See Test Circuit

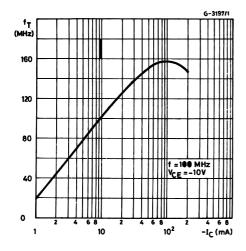
Collector Emitter Saturation Voltage.



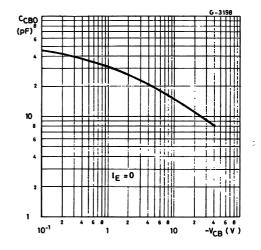
Base Emitter Saturation Voltage.



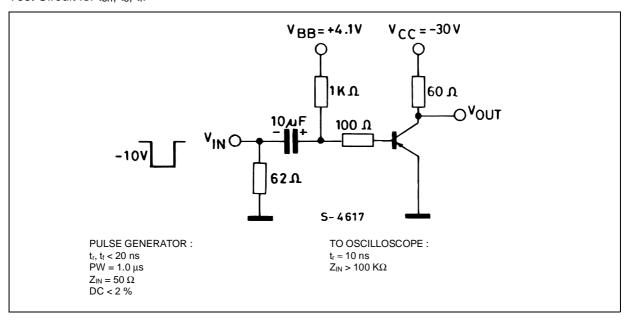
Transition Frequency.



Collector Base Capacitance.

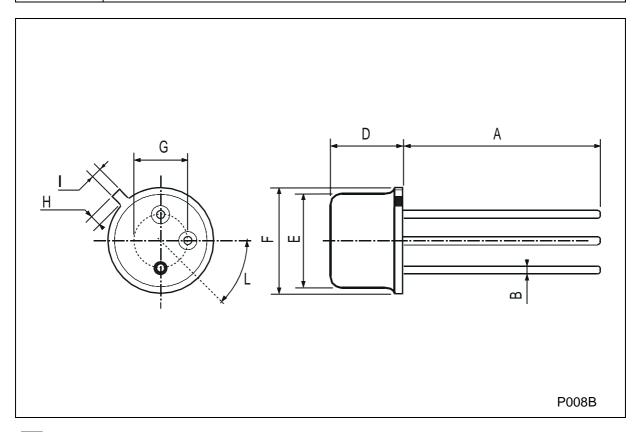


Test Circuit for $t_{\text{on}},\,t_{\text{s}},\,t_{\text{f}}.$



TO-39 MECHANICAL DATA

DIM.	mm		inch			
	MIN.	TYP.	MAX.	MIN.	TYP.	MAX.
А	12.7			0.500		
В			0.49			0.019
D			6.6			0.260
Е			8.5			0.334
F			9.4			0.370
G	5.08			0.200		
Н			1.2			0.047
I			0.9			0.035
L	45° (typ.)					



Information furnished is believed to be accurate and reliable. However, STMicroelectronics assumes no responsibility for the consequences of use of such information nor for any infringement of patents or other rights of third parties which may result from its use. No license is granted by implication or otherwise under any patent or patent rights of STMicroelectronics. Specification mentioned in this publication are subject to change without notice. This publication supersedes and replaces all information previously supplied. STMicroelectronics products are not authorized for use as critical components in life support devices or systems without express written approval of STMicroelectronics.

The ST logo is a trademark of STMicroelectronics

© 2002 STMicroelectronics – Printed in Italy – All Rights Reserved STMicroelectronics GROUP OF COMPANIES

Australia - Brazil - Canada - China - Finland - France - Germany - Hong Kong - India - Israel - Italy - Japan - Malaysia - Malta - Morocco - Singapore - Spain - Sweden - Switzerland - United Kingdom - United States.

http://www.st.com

This datasheet has been download from:

www.datasheetcatalog.com

Datasheets for electronics components.